Hosting Meetings in Zoom

Video Tutorial on hosting meetings using the zoom website:

https://support.zoom.us/hc/en-us/articles/201362413-Scheduling-meetings

You can use the Zoom app on downloaded on your computer or on the internet at www.Zoom.us You can also download the Zoom app on most smartphones.

New Meeting ~

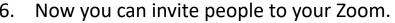
This is a guide for hosting meetings using the app on your desktop:

- Download the app by visiting: https://zoom.us/download
- Open your Zoom app on your desktop and click Sign In.

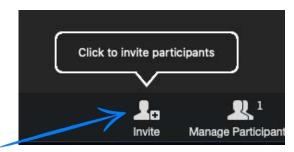


- Log in using the E-mail and password that you have created, with Google (Gmail), or Facebook.
- 4. Click the orange button to start a meeting.









- 8. There are 2 ways to invite people to your Zoom.
 - You can enter their email address and this will send them an email to join.
 - You can also click copy URL and text this to the person by pasting into a text.

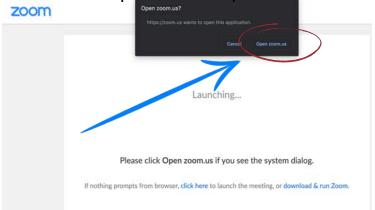
Joining Meetings in Zoom

Video Tutorial: https://support.zoom.us/hc/en-us/articles/201362193-Joining-a-Meeting

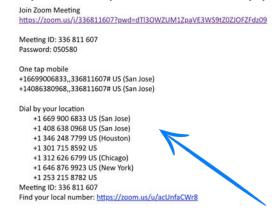
To join from your computer

- Receive the email or text invitation from the host. 1.
- Click on the link under "Join Zoom Meeting" 2. Join Zoom Meeting https://zoom.us/j/935599422?pwd=eVBuQlNlYnBkckpYbWt5Q1VmWit1Zz09

A page like this will open. Select open "zoom.us" 3.



If you cannot join via computer or do not have 1. speakers, you can dial in by phone

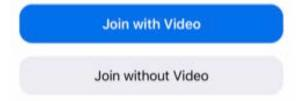


To join from your phone

- Receive the email or text invitation from the host.
- Click on the link 2.



Click "Join with Video" or 3. "Join without Video"



To hear others please join audio 4.



Start talking with friends! 5.